

STANDARD FEATURES

- Solid one piece construction
- Abrasion resistant gel coat surface
- Seamless
- Pre-leveled rests on sub floor
- Extremely sanitary
- Will not mold or mildew
- Easy to install
- Maintenance free
- Manufactured in the U.S.A.


ITEM NUMBER

• SP-3738-C-IF

TECHNICAL SPECIFICATIONS	
MODEL	Center Drain Pan
PAN SIZE	37" x 38"
FLOOR PATTERN	Traditional
FINISH	Matte, Textured, Non-Slip
BACKWALL	37 7/8"
SIDE WALLS	36 7/8"
DRAIN LOCATION	Center
CENTER OF DRAIN MEASURES	18 1/2" from backwall, 18 7/8" from side wall

DIMENSIONS	NOTE: Finished product dimensions may vary +/- 1/8" from drawings
DRAIN OPENING	3 1/4"
FRONT CURB	Integral - 3" w x 4" h
FLANGE	l"on side and backwalls - attached at factory
WEIGHT	~ 141#
STANDARD	Mincey Classic™
CSI NUMBER	22 42 23

COLORS	
ALMOND	7800
BONE	7670
CREAM	7400
IVORY	7300
WHITE	2250
LIGHT GRAY	7256







CONTACT OUR SALES STAFF

M-F: 8:00 am - 5:00 pm Eastern

770-532-0451



WE'RE HERE TO HELP

Request a product sample, color sample or get a quote.

sales@minceymarble.com samples@minceymarble.com

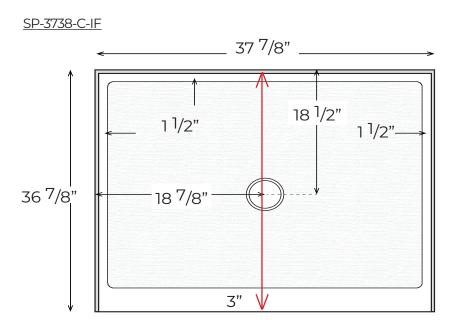


PUTTY 7000

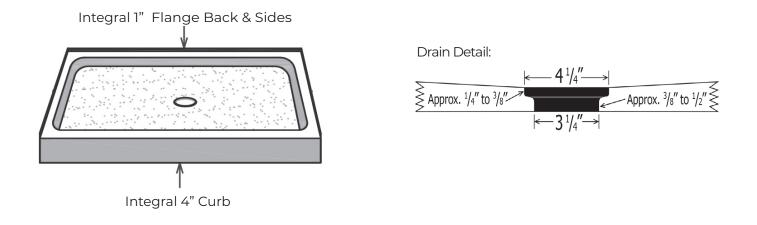
SPECIAL NOTES

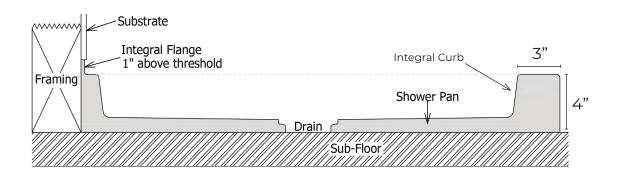
- Standards and Ratings:
- CSA B45-5/IAPMO Z124-2011
- MAS Certified Green. Compliant with ANSI/BIFMA X7.1 Standard
- ANSI A137.1 (average rating of 0.65)
- ANSI A326.3 (average rating of 0.72)
- ANSI/NFSI B101.3 (average rating of 0.66)
- Suggested Drains:
- Sioux Chief Mfg. model: 825-2P PVC
- Oatey part number: 42045 PVC
- Oatey part number: 42150 Brass
- Kohler model: K9132 Stainless Steel
- NOTE: Finished product dimensions may vary +/- 1/8" from drawings
- NOTE: Drain is not included with pan





Finished product dimensions may vary by +/- 1/8" from drawings.





REV: 11.04.21